PACKAGED PUMPING STATION



Tricel 800-1750-15

Part Code 107009

2" Class E PVC pipework



A fully automatic twin pump packaged pumping station suitable for pumping grey and foul water to a higher level when gravity drainage is not possible or economical to install.

The system provides up to 575 litre storage capacity depending inlet depth. It is ideal for accepting waste from an extension, outbuilding, basement or similar.

A stainless steel Xylem Domo pump provides reliable and effective pumping of grey and foul water.

It can accept foul waste if the property also has another method of removing foul waste. Contact our Sales Team if you require a foul water packaged pumping station to serve the whole property.

The system comprises our award-winning polyethylene chamber, internal Class E PVC pipework and fittings, brass valves, one pedestal-mounted automatic pump, stainless steel guide rails and lifting chains, and an external compression adaptor for discharge to 63 mm OD MDPE. A pedestrian duty 600 mm x 450 mm solid top access cover is included.

It is simple to install as inlets can be positioned to your site's requirements. Inlet information to be supplied at time of order, or they can be drilled on site.

The system is built to last and designed to be easy to service.

SYSTEM OVERVIEW



automatic Xylem Domo stainless steel pump with

guide rails and lifting chains

et's Solve Water

Pumps by

2" brass valves
63 mm MDPE discharge
110 mm inlet
50 mm cable duct
50 mm vent duct



Access cover, solid top, locking, galvanised steel, PP frame, FACTA A

KEY FEATURES

- Channel impellor for high flow and solids handling
- Up to 575 litres storage capacity
- 60° benching
- Compact chamber for limited space installations
- Ideal for accepting waste from an extension, outbuilding, basement or similar application
- 600 mm x 450 mm pedestrian duty access cover
- Variable inlet positions to suit site
- A range of alarms and remote alerts are available
- Quick and simple to install

SPECIFICATIONS

This system complies with:

- BS EN 12050-2:2015 Wastewater lifting plants for buildings and sites. Lifting plants for faecal-free wastewater.
- BS EN 12050-3:2015 Wastewater lifting plants for buildings and sites. Lifting plants for limited applications.

ACCESSORIES





HIGH LEVEL ALARM (RECOMMENDED)



High level alarm alert HLA recorded alert Service due alert Volt-free contacts for BMS

Alarm battery backup

AquaSafe Alarm

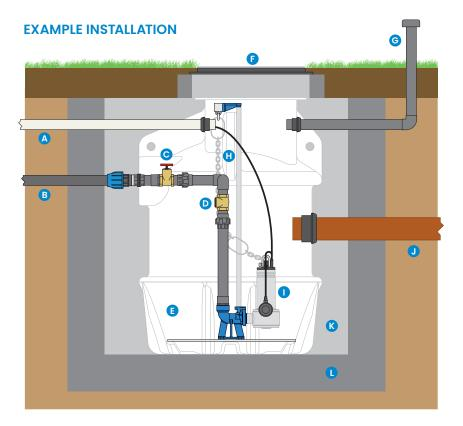
106993

Tricel Killarney, Ballyspillane Industrial Estate, Killarney, Co Kerry, Ireland Tel: +353 (0)64 663 2421 | Email: sales@tricel.ie | www.tricel.ie

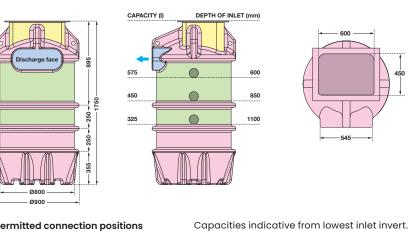
PACKAGED PUMPING STATION

Tricel 800-1750-15

Part Code 107009




- Α 50 mm cable duct
- В 63 mm OD MDPE discharge
- 2" brass gate valve С
- D 2" brass swing check valve
- Ε Tank-grade polyethylene chamber
- F Access cover 600 mm x 450 mm
- G 50 mm vent duct
- Guide rail and lifting chain н
- Choice of automatic pumps I.
- J 100 mm ID inlet Concrete backfill κ
- Reinforced concrete sump L.



CHAMBER DIMENSIONS

	-2502
	355
	<u> </u>
• Ø900	-

Permitted connection positions



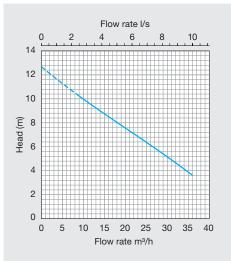
allowed

Cable ducts and vents only

No drilling allowed

PUMP SPECIFICATIONS

Pump	Domo 15
Number of pumps	One
Impellor type	Channel
Control	Automatic
Power supply	230 VAC
Rated current	7.0 A
Motor rating (P2)	750 W
Discharge size	2″
Free passage	50 mm
Max. vertical output	12 m
Max. flow rate	10.0 I/s
Max liquid temp.	<35 °C
Cable length	10 m
Weight	15.3 kg



CHAMBER SPECIFICATIONS

Internal pipework	2" OD Class E PVC
Discharge pipework	63 mm OD MDPE
Lifting eyes	4 no
Max. storage capacity	575 litres
Chamber material	Tank-grade polyethylene
Dimensions (Ø x H)	900 x 1750 mm
Clear opening	600 x 450 mm

In accordance with Tricel's normal policy of product development these specifications are subject to change without notice. Tricel (Killarney) Unlimited Company trading as Tricel.